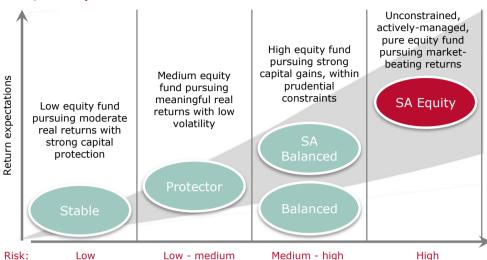
Camissa SA Equity Fund March 2025

Date of issue: 14 April 2025

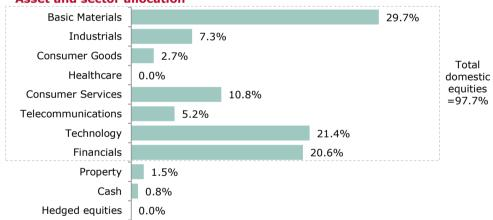


Risk/return profile



To achieve these objectives, the fund will employ a valuation-based, somewhat contrarian philosophy. Stock picking is based on a bottom-up, fundamental valuation process. The fund will generally be fully invested in a diversified portfolio of South African equity securities.

Asset and sector allocation



Top 10 equity holdings

| Prosus/Naspers | 14.9% | FirstRand | 4.6% |
|------------------|-------|---------------|-------|
| Anglo Platinum | 7.1% | Omnia | 4.2% |
| Northam Platinum | 6.9% | Famous Brands | 4.0% |
| MTN | 5.2% | Quilter plc | 4.0% |
| Datatec | 5.1% | Exxaro | 3.8% |
| | | Total | 59.8% |

TER (total expense ratio) = % of average NAV of portfolio incurred as charges, levies and fees in the management of the portfolio for rolling one year to 31 March 2025. A higher TER does not necessarily imply a poor return, nor does a low TER imply a good return. The current TER may not necessarily be an accurate indication of future TERs. Inclusive in the TER, a performance fee of 0.08% for one year of the net asset value of the class of financial product was recovered.



Portfolio Manager Gavin Wood BBusSc, FFA, CFA

Fund objective

To provide strong capital growth and a total portfolio return that is in the top quartile for general equity funds.

This fund is suitable for

investors seeking exposure to the domestic equity market and able to withstand short-term market fluctuations in pursuit of high capital growth over the long term.

Invest with us

Contact your financial adviser or

Visit our website

www.camissa-am.com

Call Client Services

0800 864 418

Email

clientservice@camissa-am.com

088 021 671 3112

Fees and charges (excl VAT)

| Initial fee | | 0.00% |
|-----------------------|-----|----------|
| Financial adviser fee | max | 3.00% |
| Ongoing advice fee | max | 1.00% pa |
| Management fee | | 1 25% na |

Performance fees Performance fee: 10% of fund's out-

over rolling 12-month periods Benchmark:

South African - Equity General funds mean

Base fee: 1.25% pa Fee at benchmark: 1.25% pa Performance benchmark Fee hurdle:

Sharing ratio: Minimum fee:

Maximum fee: Total fee (management fee plus performance fee) to be

capped at 2% pa

performance of benchmark

1 year TFR1 1.58% TC² 0.39%

Method of calculating performance fee:

The performance fee is accrued daily, based on performance over a rolling 12month period with payments to the Manager being made monthly (if applicable)

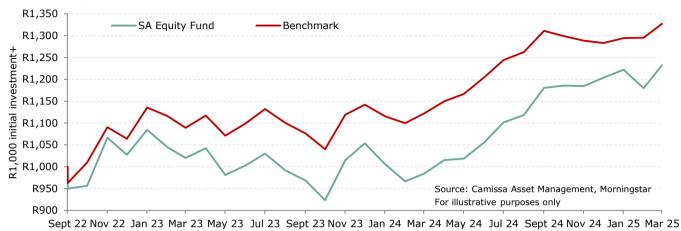
TC (transaction costs) are unavoidable costs incurred in administering the financial products offered by Camissa Collective Investments and impact financial product returns. It should not be considered in isolation as returns may be impacted by many other factors over time including market returns, the type of financial product, the investment decisions of the investment manager and the TER. This is also calculated on rolling one-year period to 31 March 2025.

Minimum disclosure document/monthly fund fact sheet

Camissa SA Equity Fund March 2025



Performance¹



| Annualised performance | Fund | Benchmark | Outperformance | Highest# | Lowest# | Risk statistics | Fund | Benchmark |
|------------------------|-------|-----------|----------------|----------|---------|----------------------|--------|-----------|
| 1 year | 25.2% | 18.3% | 6.9% | 5.6% | -3.5% | Annualised deviation | 14.9% | 11.4% |
| 2 years | 9.9% | 10.4% | -0.5% | 9.9% | -5.9% | Sharpe ratio* | 0.0 | 0.3 |
| Since inception | 8.4% | 11.6% | -3.2% | 11.5% | -5.9% | Maximum gain | 22.7% | 19.2% |
| | | | | | | Maximum drawdown¢ | -14.8% | -8.4% |
| | | | | | | % nositive months | 61.3% | 58.1% |

[#] Highest and lowest monthly fund performance during specified period

Fund size R712.14 million NAV 114.64 cpu

Benchmark South African - Equity - SA General funds mean

ASISA category South African - Equity - SA General

Launch date 1 September 2022

Income distributions

31 December 2024 1.56 cpu 30 June 2024 1.02 cpu

Investment minimum

Lump sum R5,000 Debit order R500 pm

Trustee Seggie Moodley

Head: Standard Bank Trustee Services seggie.moodley@standardbank.co.za

Portfolio Manager

Gavin Wood - Gavin is a founder of Camissa Asset Management and has headed up the investment team since inception. He also serves as Executive Director. Previously he was an investment analyst with Coronation Fund Managers.

Fund registration no (ISIN)

ZAE000313102

Pricing: All funds are valued and priced at 15:00 each business day and at 17:00 on the last business day of the month. Forward pricing is used. The deadline for receiving instructions is 14:00 each business day to ensure same day value. Prices are published daily on our website.

The Camissa unit trust fund range is offered by Camissa Collective Investments (RF) Limited (Camissa), registration number 2010/009289/06. Camissa is a subsidiary of Camissa Asset Management (Pty) Limited [a licensed financial services provider (FSP No. 784)], the investment manager of the unit trust funds. Camissa is a member of the Association for Savings and Investment SA (ASISA) and is a registered management company in terms of the Collective Investment Schemes Control Act, No 45 of 2002.

Unit trusts are generally medium to long-term investments. The value of units will fluctuate and past performance should not be used as a guide for future performance. Camissa does not provide any guarantee either with respect to the capital or the return of the portfolio(s). Foreign securities may be included in the portfolio(s) and may result in potential constraints on liquidity and the repatriation of funds. In addition, macroeconomic, political, foreign exchange, tax and settlement risks may apply. However, our robust investment process takes these factors into account. Unit trusts are traded at ruling prices and can engage in scrip lending and borrowing. Exchange rate movements, where applicable, may affect the value of underlying investments. Different classes of units may apply and are subject to different fees and charges. A schedule of the maximum fees, charges and commissions is available upon request. Commission and incentives may be paid, and if so, would be included in the overall costs. Camissa has the right to close the portfolio to new investors in order to manage it more effectively in accordance with its mandate. Additional information is available free of charge on our website or from Client Service.

Consecutive months of change in the same direction

^{*} The Sharpe ratio is used to measure how well the return of an asset compensates the investor for the risk taken. The higher the Sharpe ratio the better the Fund's historical risk-adjusted performance has been. This is calculated by taking the difference between the Fund's annualised return and the risk-free (cash) rate, divided by the standard deviation of the Fund's returns.

¹ Performance is quoted from Morningstar as at month-end for a lump sum investment using Class A Net Asset Value (NAV) prices with income distributions reinvested (income is reinvested on the reinvestment date). NAV refers to the value of the fund's assets less the value of its liabilities, divided by the number of units in issue. Performance figures are quoted after the deduction of all costs incurred within the fund. Individual investor performance may differ as a result of initial fees, the actual investment date, the date of reinvestment and dividend withholding tax. All performances are annualised (ie the average annual return over the given time period). Actual annual figures are available on request from Client Service.